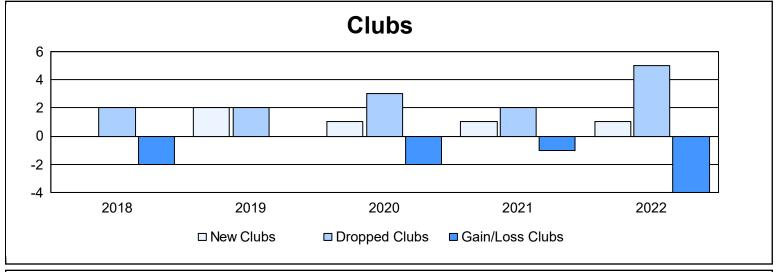
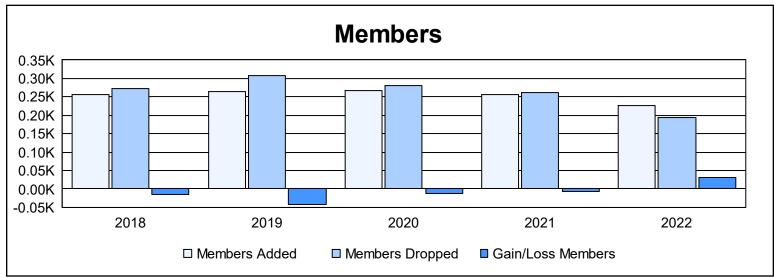
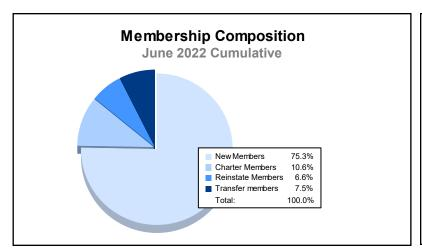
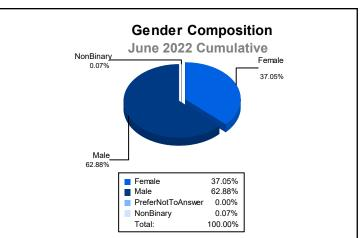
District 201N5 As of June 2022 Cumulative

Year	New Clubs	Dropped Clubs	Gain/ Loss Clubs	New Members	Charter Members	Reinstate Members	Transfer Members	Total Member Added	Total Members Dropped	Gain/ Loss Members
2017-2018	0	2	-2	224	0	11	22	257	272	-15
2018-2019	2	2	0	182	52	7	24	265	307	-42
2019-2020	1	3	-2	206	25	13	23	267	280	-13
2020-2021	1	2	-1	194	26	12	23	255	263	-8
2021-2022	1	5	-4	171	24	15	17	227	195	32
Average	1	3	-2	195	25	12	22	254	263	-9









MBR0065 Page 2 of 2 4/10/2023 8:12:40AM